NCI Director's Update

Norman E. Sharpless, M.D.

4th Virtual BSA Meeting

May 12, 2020

@NCIDirector
@TheNCI





People with Cancer & Cancer Survivors

- Vulnerable to poor outcomes from COVID infection
- Cancer care delivery interruptions due to the pandemic



Research Expertise & Capacity

- Decades of leadership in virology
- Intramural and extramural research infrastructure
- Collaborations and convening power



 Duty to contribute to address a global public health crisis

NCI COVID-19 Funding Opportunities

www.cancer.gov/coronavirus-researchers

NOT-CA-20-043	Availability of Competitive Revision SBIR/STTR Supplements on Coronavirus Disease 2019 (COVID-19)	Expires 6/26/20
NOT-CA-20-042	Availability of Urgent Competitive Revision and Administrative Supplements on Coronavirus Disease 2019 (COVID-19)	Expires 6/26/20
NOT-CA-20-048	Participation in PA-18-935 "Urgent Competitive Revision to Existing NIH Grants and Cooperative Agreements (Urgent Supplement - Clinical Trial Optional)"	Expires 1/25/22
NOT-CA-20-054	Contributing to the Global COVID-19 Crisis Response by Allowing Some NCI-supported Projects to be Redirected to COVID-19-related Research During the Crisis	



COVID-19 Serology

Cancer Currents: An NCI Cancer Research Blog

NCI Part of Federal Effort to Evaluate Antibody Tests for Novel Coronavirus

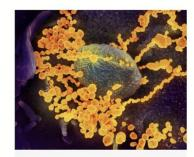
Subscribe

May 5, 2020, by NCI Staff

As part of a collaboration with the Food and Drug Administration (FDA) and several other government agencies and academic medical centers, NCI is evaluating commercially available antibody tests for SARS-CoV-2, the novel coronavirus that causes COVID-19.

NCI has already assessed several of the tests and has provided the findings to FDA.

While "cancer research and cancer care remain job number one at NCI," said NCI Director Norman Sharpless, M.D., "NCI has unique research capabilities and capacities. So, to help in this public health crisis, we believe, is a moral obligation."



SARS-CoV-2 (gold), the virus that causes COVID-19, emerging from the surface of cells cultured in the lab

Credit: National Institute of Allergy and Infectious Diseases



Coronavirus (COVID-19) Update: Serological Test Validation and Education Efforts

Insight into FDA's Revised Policy on Antibody Tests: Prioritizing Access and Accuracy



Frederick National Laboratory for Cancer Research

spontored by the National Cancer Institute

The Frederick National Laboratory for Cancer Research and COVID-19 serology testing



Supplemental funding from Congress

- Enacted April 24th
- \$306M for NCI to develop, validate, improve, and implement serological testing and associated technologies
- COVID-19 focused and distinct from annual appropriation

134 STAT, 620

PUBLIC LAW 116-139—APR. 24, 2020

Public Law 116–139 116th Congress

An Act

Apr. 24, 2020 [H.R. 266]

Paycheck Protection Program and Health Care Enhancement Act. 15 USC 9001

note.

Making appropriations for the Department of the Interior, environment, and related agencies for the fiscal year ending September 30, 2019, and for other purposes.

Be it enacted by the Senate and House of Representatives of the United States of America in Congress assembled,

SECTION 1. SHORT TITLE.

This Act may be cited as the "Paycheck Protection Program and Health Care Enhancement Act".

SEC. 2. TABLE OF CONTENTS.

The table of contents for this Act is as follows:

Sec. 1. Short title.

Sec. 2. Table of contents.

Sec. 3. References.

Develop, validate, improve, and implement serological testing and associated technologies

Serology and Immunology Capacity Building

Clinical Serological Sciences

Foundational Serological Sciences



Appropriations Outlook



Leadership Update



Philip E. Castle, Ph.D.
Director, Division of Cancer
Prevention

Childhood Cancer Data Initiative (CCDI) Update

 BSA Working Group met on March 27. Participants' discussion centered on an overarching question:

What is the most critical scientific question that the group should focus on and how does it relate to data sharing?

 Working Group Report to be presented during the next Joint Board Meeting (June 2020)



Cell-based Therapy and Vector Production Biopharmaceutical Development Program



Accepting applications starting Summer 2020

Will evaluate potential viral production projects proposed by the extramural community

- Development proposals
- Clinical proposals

Cell therapy products

Miltenyi CliniMACS/Prodigy systems

Vector products

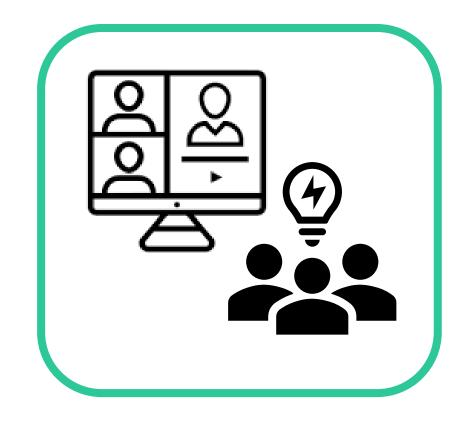
Lentivirus, Retrovirus, CRISPR/Cas9



Prostate Cancer Workshop in Spring 2021

- Increasing number of men over 70 presenting with metastatic lethal prostate cancer
- Flattening mortality rates, despite improvements in treatment, imaging and biopsies

Planning workshop to evaluate the disconnect and develop strategies to address the problem.





Dendrite Cells and Immunotherapies

Cancer Currents: An NCI Cancer Research Blog

Boosting Dendritic Cells Helps the Immune System Find Pancreatic Cancer

Subscribe

April 28, 2020, by NCI Staff

Cancer Cell

Volume 37, Issue 3, 16 March 2020, Pages 289-307.e9

Article

Dendritic Cell Paucity Leads to Dysfunctional Immune Surveillance in Pancreatic Cancer

le with cer. In nors.

> nd one. army of The army

er and less ists found. pancreatic tumors didn't recognize cancer cens as a timeat, they found.

But treating the mice with drugs that boost the number and

find cancer cells and infected cells.

Diseases



A dendritic cell (blue) showing T cells (red) what antigens to look for. This helps T cells Credit: National Institute of Allergy and Infectious



BAI1 prevents Doxorubicin

Cancer Currents: An NCI Cancer Research Blog

Experimental Drug Prevents Doxorubicin from Harming the Heart

nature cancer

Article Published: 02 March 2020

A small-molecule allosteric inhibitor of BAX protects against doxorubicin-induced cardiomyopathy

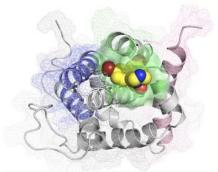
Dulguun Amgalan, Thomas P. Garner, [...] Richard N. Kitsis

✓

drug doxorubicin is used to treat many t some patients who receive the drug lems. Using new insights into how ges the heart, researchers have identified ug that may help protect the heart.

mental drug, called BAI1, prevented ed heart damage , and did so without xorubicin's ability to kill cancer cells, ed in *Nature Cancer* on March 2.

tein called BAX, which, the researchers or the death of heart cells in mice treated When activated by doxorubicin, BAX ical processes that cause heart cells to necrosis. BAI1, the research team



The experimental drug BAII (yellow) inhibits the BAX protein using a novel binding site (green) and prevents the death of heart cells.

Credit: Used with permission from Dr. Evripidis Gavathiotis



Gut Health, Stem Cell Transplants and Survival Rates

Cancer Currents: An NCI Cancer Research Blog

Health of Gut Microbes May Affect Survival after Stem Cell Transplant

Subscribe

March 25, 2020, by NCI Staff

The NEW ENGLAND JOURNAL of MEDICINE

ORIGINAL ARTICLE

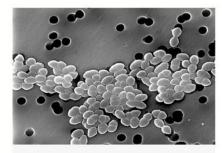
Microbiota as Predictor of Mortality in Allogeneic Hematopoietic-Cell Transplantation

J.U. Peled, A.L.C. Gomes, S.M. Devlin, E.R. Littmann, Y. Taur, A.D. Sung, D. Weber, D. Hashimoto, A.E. Slingerland, J.B. Slingerland, M. Maloy, A.G. Clurman,
C.K. Stein-Thoeringer, K.A. Markey, M.D. Docampo, M. Burgos da Silva, N. Khan,
A. Gessner, J.A. Messina, K. Romero, M.V. Lew, A. Bush, L. Bohannon, D.G. Brereton,
E. Fontana, L.A. Amoretti, R.J. Wright, G.K. Armijo, Y. Shono, M. Sanchez-Escamilla,
N. Castillo Flores, A. Alarcon Tomas, R.J. Lin, L. Yáñez San Segundo, G.L. Shah,
C. Cho, M. Scordo, I. Politikos, K. Hayasaka, Y. Hasegawa, B. Gyurkocza,
D.M. Ponce, J.N. Barker, M.-A. Perales, S.A. Giralt, R.R. Jenq, T. Teshima,
N.J. Chao, E. Holler, J.B. Xavier, E.G. Pamer, and M.R.M. van den Brink

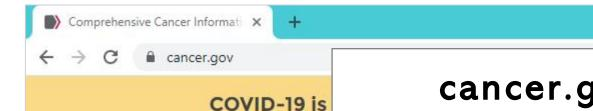
ns trillions of bacteria, viruses, and ormal microbiome. These microbes r health. Recent studies have a role in cancer risk, cancer cancer treatments.

the risk of dying after a ransplant. In a new NCI-funded that, in people with blood cancers geneic hematopoietic stem cell heir gut bacteria was linked with was consistent among patients the globe.

transplant, the blood-forming one marrow are destroyed using apy or radiation therapy. Stem cells



A scanning electron microscope image of a cluster of vancomycinresistant *Enterococci* sp. bacteria. Credit: Centers for Disease Control and Prevention



cancer.gov/coronavirus-researchers

What people with cancer should know: https://www.cancer.gov/coronavirus

Guidance for cancer researchers: https://www.cancer.gov/coronavirus-researchers

Get the latest public health information from CDC: https://www.coronavirus.gov/

Get the latest research information from NIH: https://www.nih.gov/coronavirus



Español



Discussion